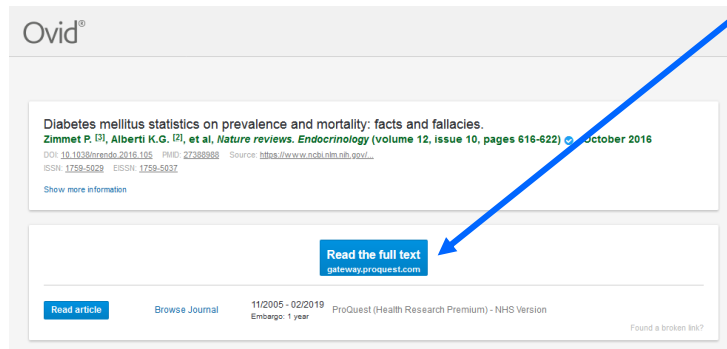

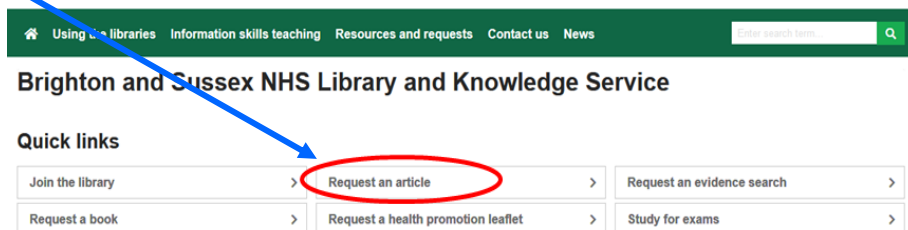


Clicking on the link will do one of the following:

- If BSUH subscribe to the **full text online**, or open access is available, the next screen will take you to a link to '**Read the full text.**' You may be prompted to enter your **NHS OpenAthens username and password.**



- If we hold the journal in **print format** only, the link will tell you which site holds this title. You will then be redirected to the Library website where you can select the option to '**Request an article**' if you are unable to visit the library in person.
Please note that you must be a library member to request articles



Did you know that you can also set up links to full text articles on Google Scholar? See our leaflet on Google Scholar library links or visit www.bsuh.nhs.uk/library for details.

The Library, Audrey Emerton Building, Royal Sussex County Hospital Brighton 01273 523300	The Library, Princess Royal Hospital Haywards Heath 01444 441881 x5596	The Library, Sussex Education Centre, Mill View Hospital Hove 01273 621984 x202587
bsuh.library@nhs.net	www.bsuh.nhs.uk	@BrightonSx_LKS

PubMed library links

Brighton and Sussex Library & Knowledge Service has subscriptions to a huge range of online health and medical journals. BSUH staff and trainees can access links from PubMed to articles in these journals, often to the **full text**.



This means that when you search PubMed, your results will display a link to the **full text** of articles in the online journals subscribed to by Brighton and Sussex Library & Knowledge Service. If the journal is only available in **print format**, details on where it is held will be given.

If the article is **not available**, the link will take you to a prefilled request form.

There are two ways to view the full text links on PubMed:

1. Follow the special link on the Library webpage

www.bsuh.nhs.uk/library > Resources and requests > Accessing online resources

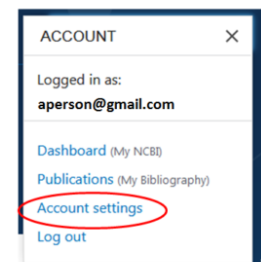
PubMed is listed under Journal Articles and Books

2. Link a PubMed personal account to BSUH resources

Follow the instructions below to set this up.

Go to <https://pubmed.ncbi.nlm.nih.gov> and sign in (you will need to create an account if you do not already have one)

Click on your username and select "**Account settings**"



Select "Click here to access the NCBI Site Preferences page"

NCBI Site Preferences

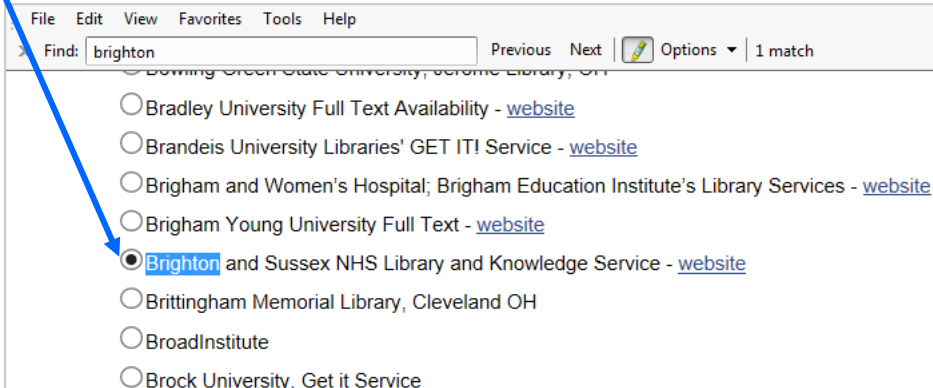
[Click here to access the NCBI Site Preferences page.](#)

In PubMed Preferences (second type of preferences) select "Outside Tool"

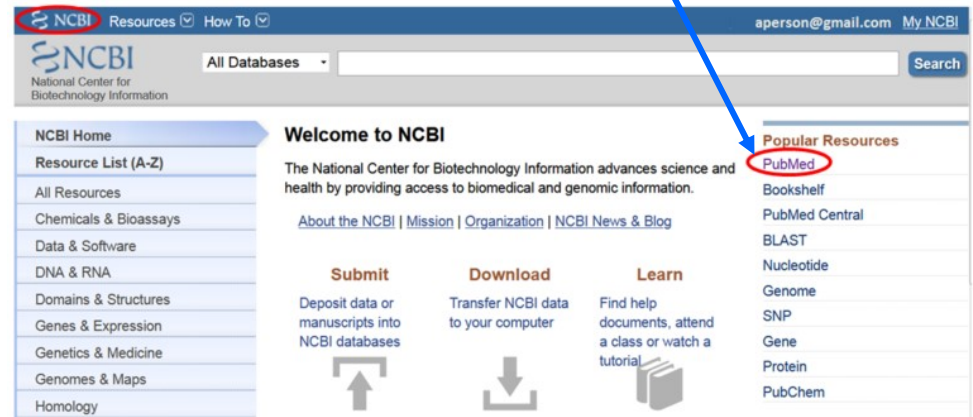
PubMed Preferences

Abstract Supplemental Data	Closed
Document Delivery	None Selected
Filters & Icons	None Selected
Outside Tool	None Selected
Author information	Off
Result Display Settings	Summary; 20; Most Recent

Browse the alphabetical list and select **Brighton and Sussex NHS Library and Knowledge Service**. Scroll back up to the top of the list and click on the "Save" button.



To return to PubMed, click on the **NCBI logo** in the top left of the screen and then select **PubMed** from the list of popular resources



When you view results on PubMed, a link to **Brighton and Sussex University Hospitals NHS Trust** will be displayed on the right of the screen under **Full Text Links**.

FULL TEXT LINKS

